Panasonic



Choose the green solution by Panasonic

ENVIRONMENTALLY FRIENDLY

 \mathbf{CO}_2 condensing units



Why CO2?: Natural refrigerant

EU F-Gas regulation is a key priority for European countries. It ensures compliance with the Kigali Amendment supporting international climate commitments on greenhouse gases and leading the global transition to climate-friendly HFC-free technologies. Carbon dioxide (R744) is regaining its place in the refrigeration world. Driven by environmental concerns, legislation now requires increased adoption of 'alternative' refrigerants, , such as ${\rm CO}_2$.

CO₂ is an environmentally-friendly solution, with zero 0DP and "GWP" (Global Warming Potential)=1 means natural substance in the atmosphere.

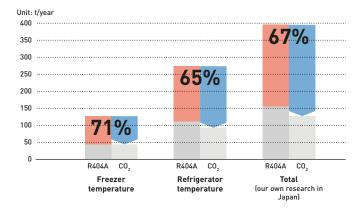
In Europe a step-by-step HFC reduction has been in place since the F-Gas regulation was introduced in 2015. Countries all over the world have actively been preparing to enact the necessary domestic legislation to implement the agreement to reduce the use of HFCs.

Panasonic is now able to provide a solution in Europe with CO_2 refrigeration systems to prevent global warming and to support environment-friendly retail operations. The following table shows how well R744 (CO_2) performs regarding environmental impact and safety.

ODP (Ozone Depletion Potential) = 0 - GWP (Global Warming Potential) = 1.

	Next g	eneration refri	Current refrigerant			
CO ₂		Ammonia Isobutane		R410A	R404A	
		0	0	0	0	
GWP	1	0 4		2090	3920	
Flammability	Non flammable	Light flammable	Flammable	Non flammable	Non flammable	
Toxicity	No	Yes	No	No	No	

Comparison of CO, emissions



ENERGY SAVING 25,4% Freezer 16,2% Refrigeration CO₂ EMISSION 67% Reduction

Direct influence 1)

Indirect influence 2)

- 1) Direct influence presents the effect of refrigerant leakage comparing R744 [CO $_2$] with R404A. 2) Indirect influence presents CO $_2$ emissions linked to power consumption of CO $_2$ unit and
- Indirect influence presents CO₂ emissions linked to power consumption of CO₂ unit and conventional units.

By Panasonic research in Japan. Comparing 6 shops average for R404A inverter multi condensing unit.

Energy saving



Natural CO₂ / R744.

R744 refrigerant provides higher energy saving and lower CO₂ emission compared to R404A. Zero ODP and GWP=1 means natural substance.



Inverter+.

Inverter Plus system classification highlights the highest performing Panasonic systems.



High efficiency compressor.

Powerful 2-stage CO_2 rotary compressor by Panasonic. It delivers high performance all year around.

High performance and comfortability



Super quiet.
Systems operate extremely quiet.
Minimum 35,5dB(A) @10m with 200VF5 model.



Operation range up to 43°C.

The system operates up to 43°C, allowing for installation in various locations.



Anti corrosion coating.

Selectable fin type with or without an anti corrosion coating The anti corrosion coating prevents salt damage for a longer lifespan.



Heat recovery port. The heat recovery

port is available to cut running costs as optional. Bby utilizing exhausted heat generated by refrigeration to the energy source for heating.



Automatic fan. Microprocessor

Microprocessor control automatically adjusts the outdoor fan speed in CO₂ systems for delete efficient operation.



5 Years compressor warranty.

We guarantee the outdoor unit compressors in the entire range for five years.

High connectivity



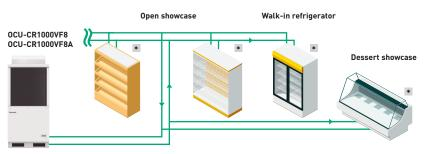
BMS connectivity.
The system can by supervised with major monitoring system.

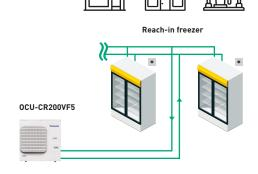
Natural solution with high energy saving



Showcases

Convenience stores, supermarkets, service stations.

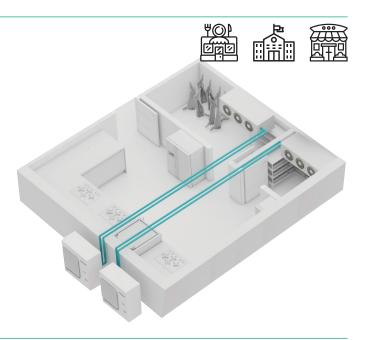




Cold room application to keep food fresh

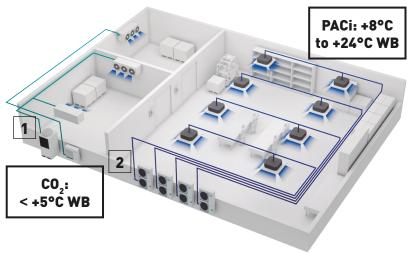
Restaurants, schools, fast food chains.





Cold room application integrated with PACi systems

Panasonic offers various solutions for cold rooms by combining a wide range of products. Integrated with PACi system, it allows for flexible design and installation.





CO₂ Condensing units for refrigerated room.



PACi systems for cooling rooms between 8°C WB and $24^{\circ}\text{C}.$

^{*} Controllers: PAW-CO2-PANEL or local supply.

CO₂ transcritical condensing units CR Series



A new addition to the CR Series, the 7,5kW MT Type offers a wide range of refrigeration systems, meeting the specific needs of small retail stores.

Superior efficiency with reliable quality

- · Panasonic has combined the 2-stage compressor with the split cycle for increased efficiency.
- · High seasonal performance. SEPR: Maximum 3,83 in cooling, 1,92 in freezing^{1]}
- · High COP at high ambient temperature

1) 200VF5.

Flexible installation

- · Set-points at medium or low temperature available depending on applications
- · Compact unit
- · Silent operation
- · Long piping length: Maximum100m²⁾
- · High external static pressure²⁾
- · Transfer pressure control for stable expansion valve control in showcases2)

2) 1000VF8/8A.

Heat recovery port as renewable energy

- · Maximum 16.7kW
- to get subsidy (depending on

Superior cooling capacity at each evaporating temperature

CO, transcritical condensing units have a high cooling capacity at each set point. The CO₂ 2-stage compressor developed by Panasonic is designed to compress CO₂ refrigerant twice; it reduces the load in operation by half (compared to 1-stage refrigerant compression) and delivers increased durability and reliability.

Units can be programmed to run at low and medium temperatures at initial set-up. These settings can then be modified by turning a simple and user friendly rotary switch to further enhance energy savings.

MT/LT TYPE 200VF5 - 4kW / 2kW

MT TYPE 400VF8 - 7,5kW

NEW 2020







1143mm



MT TYPE

890mm

of heating for free · Optional possibility

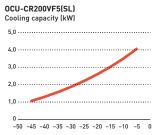
- location)
- · Easy connection process

MT/LT TYPE

1000VF8A - 16kW / 8kW

890mm

* SEPR values has been tested at 3-part laboratory.



Ambient temperature: 32°C, 230V, compressor: operation frequency: 65 5°1 refrigerant: R744, suction gas temperature: 18°C.

OCU-CR400VF8(SL) Cooling capacity (kW)



OCU-CR1000VF8(SL) Cooling capacity (kW)

-20 -15 -10

Ambient temperature: 32°C, 400V, compressor: operation frequency: 60 S⁻¹, refrigerant: R744, suction gas temperature:18°C.

OCU-CR1000VF8A(SL) Cooling capacity (kW)

-50 -45 -40 -35 -30 -25 -20 -15 -10 -5 0

Ambient temperature: 32°C, 400V, compressor: operation frequency: 60 5°1, refrigerant: R744, suction gas temperature:18°C.

CR Series Low temperature		Medium temperature	Heat recovery port	ET (Evaporation Temperature) set points range	Room size example*	
OCU-CR200VF5	✓	✓	_	-45 ~ -5°C	10m³ / 40m³	
OCU-CR400VF8	_	✓	✓	-20 ~ -5°C	20m³	
OCU-CR1000VF8	_	✓	_	-20 ~ -5°C	200m³	
OCU-CR1000VF8A	V	V	V	-45 ~ -5°C	50m ³ / 200m ³	

^{*} Room size is reference. Please contact to authorized Panasonic dealer for calculation.

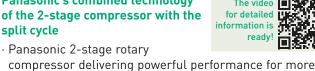
Technology by Panasonic

Reliable CO, technology by Panasonic

- · Reliable quality: Made in Japan
- · 10000 units sold and installed in 3700 retail operations such as convenience stores and supermarkets in Japan*
- · Excellent quality control established by skilled factory team
- · Panasonic offers 5 year warranties on compressors and 2 years on components
- · The 5 year compressor warranty matches the products long lifespan
- * As of the end of November 18.



Panasonic's combined technology of the 2-stage compressor with the

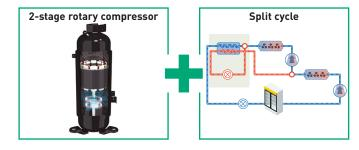


than 20 years · Split cycle* enhances cooling effect.

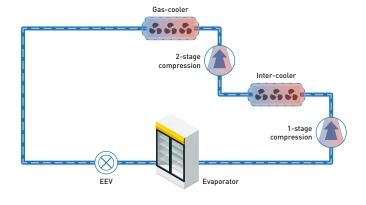
* Available for 200VF5 and 1000VF8A models.

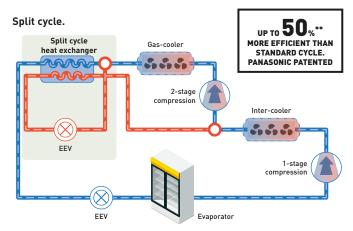
** In the case that the standard cycle with 1-stage rotary compressor was compared.





Standard cycle.





Heat recovery function for heating

This function offers refrigeration combined with heating all in one system. The ground-breaking solution allows for increased opportunity to cut running costs by utilizing exhausted heat from refrigeration and transferring to the energy source for heating.

The video

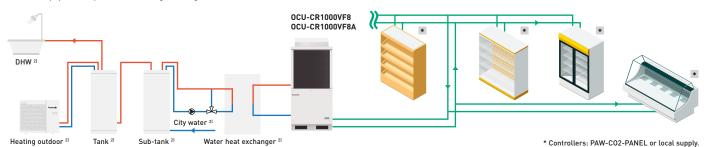
1) Under the condition: ambient temperature 32°C, evaporation temperature -10°C. 100% Partial load.2) Local supply.

16,7_{KW1} OF HOT WATER FOR **FREE**

What is heat recovery function?

New solution example.

Heat recovery system can produce both heating and refrigeration.




Excellent quality control established by skilled factory team. Reliability is our main target and therefore we offer compressor warranties of 5 years, and 2 year warranties on other components!

Saving installation time with Plug & Play kit

To ensure a quick and easy installation, Panasonic has designed a one box solution that includes the condensing unit, a panel pre-programmed controller, electronic expansion and all required sensors in addition to providing simple instructions.

Panasonic condensing units with natural refrigerant:

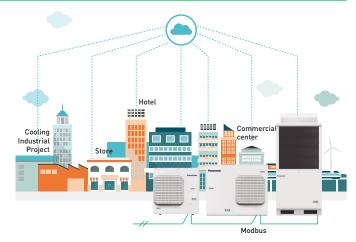
The environmentally friendly and reliable solution for convenience stores, supermarket, service stations and cold rooms.



Modbus compatibility with monitoring system

Panasonic CO₂ condensing unit CR Series can be supervised through major monitoring system such as CAREL, Eliwell and Danfoss. Monitoring systems ensure the recording, monitoring and reporting of temperature conditions of entire CO, condensing units system.





Design support tool available in Panasonic PRO Club



Panasonic has launched a new online calculator to support engineers, installers, and technicians to quickly make calculations when specifying solutions for commercial refrigeration systems. The calculator can be found on Panasonic's PROClub.

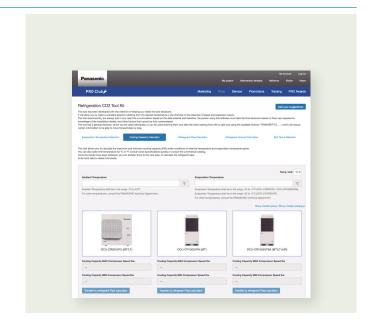
- · Evaporation temperature selection
- · Cooling capacity calculator
- · Refrigerant pipe calculation
- · Electronic expansion valves calculation
- · Refrigerant amount calculation

Ready to works on all devices, computers, tablets and smartphones!!



PRO Club www.panasonicproclub.com or connect simply with your smartphone to the PRO Club using this QR





Range of CO₂ condensing units CR Series

Outdoor	MT	4,0kW	7,0kW	15,0kW	16,0kW
units	LT	2,0kW	3,5kW	7,5kW	8,0kW

4kW MT / LT (200VF5)



OCU-CR200VF5 OCU-CR200VF5SL

NEW!

7,5kW MT (400VF8)



OCU-CR400VF8 OCU-CR400VF8SL

15kW MT (1000VF8)



OCU-CR1000VF8 OCU-CR1000VF8SL

16kW MT / LT (1000VF8A)



OCU-CR1000VF8A OCU-CR1000VF8ASL

PAW-C02-PANEL





Type (MT: medium temp. LT: low temp.)		M.	MT (4kW) / LT (2kW)		NEW MT	(7,5kW)	MT (1	MT (15kW)		MT(16kW) / LT (8kW)				
Standard model			OCU-CR200VF5		OCU-CR400VF8		OCU-CR1000VF8		OCU-CR1000VF8A					
Anti corrosion coating model		0	OCU-CR200VF5SL		OCU-CR400VF8SL		OCU-CR1000VF8SL		OCU-CR1000VF8ASL					
	Voltage	V		220/2	30/240		380/40	00/415	380/40	380/400/415		380/400/415		
Power supply	Phase			Single Phase		Three Phase		Three Phase		Three Phase				
	Frequency	Hz	Hz 50		50		50		50					
Cooling capaci	ity at ET -10°C AT 32°C	kW		3,	70		6,90		14,	14,00		15,10		
Cooling capaci	ity at ET -35°C AT 32°C	kW	1,80		_		_		8,00					
Evaporator cor	nnection		Multiple 1)		Multiple 1)		Multiple		Multiple					
Evaporation temperature	Min ~ Max	°C		-45	~-5		-20~-5		-20~-5		-45 ~ -5			
Ambient temperature	Min ~ Max	°C		-15	~+43		-15~+43		-15~+43		-15~+43			
Refrigerant				R7	744		R7	44	R7	44	R744			
Design pressu	re liquid line	Мра		1	12		8		8	8		8		
Design pressu	re suction line	Мра			8		8	3	8				8	
User system e input. Non-vol	xternal alarm. Digital tage contact			Y	es		Ye	es	Ye	S		Ye	es	
Liquid tube ele	ectromagnetic valve	Vac		220/2	30/240		380/400/415		220/23	220/230/240		220/2	30/240	
	ration ON/OFF signal. Non-voltage contact			Y	es		Ye	?S	Ye	S		Ye	es	
Modbus comm	nunication line (RS485)	Ports	2			2		2		2				
Compressor type		2- stage rotary			2- stage rotary		2- stage rotary		2- stage rotary					
Dimension H x W x D mm			930 x 900 x 437		948 x 1143 x 609		1941 x 890 x 890		1941 x 890 x 890					
Net weight		Kg	70		TE	TBC		293		320				
Piping	Suction pipe	Inch (mm)	3/8 (9,52)		1/2(1	2,70)	3/4(19,05)		3/4(19,05)					
connections	Liquid pipe	Inch (mm)		1/4 (6,35)		3/8 (9	9,52)	5/8 (15,88)		5/8 (15,88)			
Length of conr	nection piping	m		2	25		TE	3C	100) 2)		10	0 2]	
	Ambient temperature	°C		3	32		3	2	3:	2		3	2	
	Evaporating temperatur	re °C	-10	-35	-10	-35	-10	-10	-10	-10	-10	-35	-10	-35
Standard	Cooling capacity	kW	3,70	1,80	3,70	1,80	6,90	6,90	14,00	14,00	15,10	8,00	15,10	8,00
performance	Power consumption	kW	1,79	1,65	1,79	1,65	TBC	TBC	8,20	8,20	8,20	7,57	8,20	7,57
	Nominal load ampere	Α	7,94	7,26	7,94	7,26	TBC	TBC	12,60	12,60	12,60	11,60	12,60	11,60
	Sound pressure level	dB(A)	35,5 ^{3]}	35,5 3)	35,5 ^{3]}	35,5 ^{3]}	TBC	TBC	36,0 4)	36,0 4)	36,0 4)	36,0 4)	36,0 4)	36,0 4)
PED					I		I	I	I	[]	Ι	
Air volume		m³/min		54		TBC		220		220				
External static pressure Pa			17		TBC		58		58					
Heat recovery port			_		Yes		_		Yes					
Drier filter liquid line, diameter 6,35mm			Included			TBC		_		-				
Drier filter liquid line, diameter 15,88mm		-			TE	BC .	Inclu	ded		Incl	uded			
Necessary acc Tube connecto and service	r adapter for vacuum	SPK-TU125	Yes	s (must	be orde	red)	TE	BC	Yes (must b	e ordered)	Yes	s (must l	be order	red)
Suction filter, (outer diamete	diameter 19,05mm er welding)	5-008T		-	_		TE	3C	Yes (must b	e ordered)	Yes (ir	cluded: the	delivere unit)	ed with

Accessories	
PAW-C02-PANEL	Room and superheat control including both panel + expansion valve
SPK-TU125	Tube connector adaptor for vacuum and service

Accessories	
S-008T	Suction filter
PZ-68S (Spare part) 5)	Refrigeration oil

1) Ask salesperson if you make multiple connection. 2) PZ-68S (refrigeration oil) must be added if >50m. 3) ET-10°C, 65 S-1, 10m from product. 4) ET -10°C, 60 S-1, 10m from product. 5) Please consult with authorized Panasonic dealers.



SPK-TU125 Tube connector adaptor for vacuum and service.



S-008T Suction filter, diameter 19,05mm (outer diameter welding).



















Panasonic

To find out how Panasonic cares for you, log on to: www.aircon.panasonic.eu

Panasonic Ireland. A branch of Panasonic Marketing Europe GmbH Unit 1, The Courtyard, Kilcarbery Business Park Nangor Road, Dublin 22 Do not add or replace refrigerant other than the specified type. Manufacturer is not responsible for the damage and deterioration in safety due to usage of the other refrigerant.

The outdoor units in this catalogue contains fluorinated greenhouse gases with a GWP higher than 150.