

Datasheets

Performer® scroll compressors SM / SY / SZ / SH



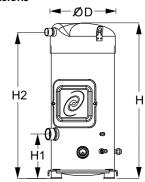


Datasheet, technical data

General Characteristics

Model number (on compressor nameplate)	SM160T4RC	SM160T4CC	
Code number for Singlepack*	SM160-4RAI	SM160-4CBI	
Code number for Industrial pack**	SM160-4RAM	SM160-4CBM	
Drawing number	8551120b	8551055c	
Suction and discharge connections	Rotolock	Brazed	
Suction connection	2-1/4 " Rotolock	1-5/8 " ODF	
Discharge connection	1-3/4 " Rotolock	1-1/8 " ODF	
Suction connection with supplied sleeve	1-3/8 " ODF		
Discharge connection with supplied sleeve	7/8 " ODF		
Oil sight glass	Threaded	Threaded	
Oil equalisation connection	3/8" flare SAE	3/8" flare SAE	
Oil drain connection	1/4" flare	1/4" flare	
LP gauge port	Schrader	Schrader	
IPR valve	None	None	
Swept volume	216,6 cm3/rev		
Displacement @ Nominal speed	37.7 m3/h @ 2900 rpm - 45.5 m3/h @ 3500 rpm		
Net weight	90 kg		
Oil charge	4 litre, Mineral - 160P		
Maximum system test pressure Low Side / High side	25 bar(g) / 32 bar(g)		
Maximum differential test pressure	24 bar		
Maximum number of starts per hour	12		
Refrigerant charge limit	12,5	12,5 kg	
Approved refrigerants	R22, R417A-160SZ		

Dimensions



D=266 mm H=631 mm H1=180 mm H2=596 mm

Electrical Characteristics

Nominal voltage	380-400V/3/50Hz - 460V/3/60Hz
Voltage range	340-440 V @ 50Hz - 414-506 V @ 60Hz
Winding resistance (between phases) +/- 7% at 25°C	0.94 Ω
Maximum Must Trip current (MMT)	29 A
Locked Rotor Amps (LRA)	150 A
Motor protection	Internal thermostat, ext. overload protector needed

Recommended Installation torques

Suction Rotolock nut or valve	130 Nm
Discharge Rotolock nut or valve	110 Nm
Oil sight glass	50 Nm
Power connections / Earth connection	3 Nm / 2 Nm
Terminal box cover screws	2,3 Nm
Mounting bolts	21 Nm

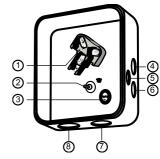
Parts shipped with compressor

Mounting kit with grommets, bolts, nuts, sleeves and washers
Initial oil charge
Installation instructions

Approvals: CE certified, UL certified (file SA6873), -

*Singlepack: Compressor in cardboard box

Terminal box



IP54 (with cable gland)

- 1: Power connection, 3 x 4.8 mm (3/16")
 - Earth M5

2:

- 3: Thermostat connector
- 4: Knock-out Ø 22 mm (7/8") for 1/2" conduit
- 5: Knock-out Ø 16.5 mm (0.65")
- 6: Knock-out Ø 20.5 mm (0.81")
- 7: Double knock-out Ø 32.1 mm (1.26") & Ø 25.4 mm (1")
- 8: Double knock-out Ø 44 mm (1-3/4") for 1-1/4" conduit & Ø 34 mm (1-3/8") for 1" conduit

Danfoss can accept no responsibility for possible errors in catalogues, brochures and other printed material. Danfoss reserves the right to alter its products without notice. This also applies to products already on order provided that such alternations can be made without subsequential changes being necessary in specifications already agreed. All trademarks in this material are property of the respective companies. Danfoss, the Danfoss logotype and Performer are trademarks of Danfoss A/S. All rights reserved.



^{**}Industrial pack: 6 Unboxed compressors on pallet (order per multiples of 6)



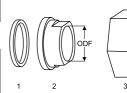
Datasheet, accessories and spare parts

Performer scroll compressor, SM160-4

Rotolock accessories, suction side	Code no.
Solder sleeve, P08 (2-1/4" Rotolock, 1-3/8" ODF)	8153005
Solder sleeve, P03 (2-1/4" Rotolock, 1-5/8" ODF)	8153006
Rotolock valve, V08 (2-1/4" Rotolock, 1-3/8" ODF)	8168025
Rotolock valve, V03 (2-1/4" Rotolock, 1-5/8" ODF)	8168026
Gasket, 2-1/4"	8156133

Rotolock accessories, discharge side Code no. Solder sleeve, P07 (1-3/4" Rotolock, 7/8" ODF) 8153013 Solder sleeve, P02 (1-3/4" Rotolock, 1-1/8" ODF) 8153004 Angle adapter, C07 (1-3/4" Rotolock, 7/8" ODF) 8168008 Angle adapter, C02 (1-3/4" Rotolock, 1-1/8" ODF) 8168005 Rotolock valve, V07 (1-3/4" Rotolock, 7/8" ODF) 8168032 Rotolock valve, V02 (1-3/4" Rotolock, 1-1/8" ODF) 8168028 Gasket, 1-3/4" 8156132

Gaskets, sleeves and nuts



1: Gasket
2: Solder sleeve
3: Rotolock nut

Rotolock accessories, sets	Code no.
Valve set, V08 (2-1/4"~1-3/8"), V07 (1-3/4"~7/8")	7703010
Gasket set, 1-1/4", 1-3/4", 2-1/4", OSG gaskets black & white	8156013

Oil / lubricants Code no.

Mineral oil, 160P, 2 litre can	7754001	Mounting kit
Mineral oil, 160P, 5 litre can	7754002	

Crankcase heaters	Code no.
Surface sump heater + bottom insulation, 48 W, 24 V, CE mark, UL	120Z0363
Surface sump heater + bottom insulation, 48 W, 230 V, CE mark, UL	120Z0384
Surface sump heater + bottom insulation, 48 W, 400 V, CE mark, UL	120Z0385
Surface sump heater + bottom insulation, 48 W, 460 V, CE mark	120Z0386
Belt type crankcase heater, 65 W, 460 V, CE mark, UL	120Z0466
Belt type crankcase heater, 65 W, 230 V, CE mark, UL	7773107
Belt type crankcase heater, 65 W, 400 V, CE mark, UL	7773117
Belt type crankcase heater, 65 W, 400 V, CE mark, UL	120Z0039

Miscellaneous accessories	Code no.	2: Lock wash
Electronic soft start kit, MCI 25 C	7705007	3: Flat wash
Soft start kit with statoric resistors, prewired box, SCR07	7705005	4: Sleeve (4)
Acoustic hood for scroll compressor \$160	7755008	5: Grommet
Discharge thermostat kit	7750009	6: Nut (4x)

	1: Bolt (4x)
	2: Lock washer (4x)
٦	3: Flat washer (4x)
	4: Sleeve (4x)
	5: Grommet (4x)

Spare parts	Code no.
Mounting kit for 1 scroll compressor including 4 grommets, 4 sleeves, 4 bolts, 4 washers	8156138
Mounting kit for 1 scroll compressor including 4 grommets, 4 sleeves, 4 bolts, 4 washers,	8156147
2 rotolock nuts, 2 solder sleeves, 2 gaskets	
Oil sight glass with gaskets (black & white)	8156019
Gasket for oil sight glass (white teflon)	8156129
Terminal box 186 x 198 mm, incl cover	8156139
T block connector 60 x 75 mm	8173021

Danfoss can accept no responsibility for possible errors in catalogues, brochures and other printed material. Danfoss reserves the right to alter its products without notice. This also applies to products already on order provided that such alternations can be made without subsequential changes being necessary in specifications already agreed.

All trademarks in this material are property of the respective companies. Danfoss, the Danfoss logotype and Performer are trademarks of Danfoss A/S. All rights reserved.





Datasheet, performance data

Performer scroll compressor. SM160-4

Performance data at 50 Hz, EN 12900 rating conditions

R22

Cond. temp. in	Evaporating temperature in °C (to)								
°C (tc)	-20	-15	-10	-5	0	5	10	15	
Cooling consoits	· im \A/								
Cooling capacity 30	15 340	19 247	23 798	29 054	35 071	41 910	49 628	58 285	_
35	14 594	18 421	22 870	27 999	33 867	40 531	48 052	56 486	
40	13 760	17 494	21 826	26 815	32 519	38 996	46 305	54 504	-
45	-	16 435	20 633	25 463	30 985	37 256	44 334	52 277	-
50	-	-	19 299	23 957	29 284	35 335	42 169	49 844	-
55	-	-	-	22 265	27 379	33 193	39 765	47 154	-
60	-	-	-	-	25 248	30 806	37 096	44 177	-
65	-	-	-	-	22 910	28 196	34 189	40 948	-
Power input in W	ı								
30	6 945	7 025	7 111	7 203	7 299	7 398	7 500	7 604	-
35	7 619	7 697	7 780	7 868	7 959	8 053	8 150	8 247	-
40	8 389	8 464	8 544	8 628	8 714	8 803	8 892	8 983	-
45	-	9 338	9 413	9 492	9 573	9 655	9 738	9 821	-
50	-	-	10 398	10 471	10 546	10 622	10 697	10 772	-
55	-	-	-	11 575	11 643	11 711	11 779	11 845	-
60	-	-	-	-	12 874	12 935	12 994	13 050	-
65	-	-	-	-	14 249	14 301	14 351	14 398	-
Current consum		T					I	1 1	
30	13.79	13.88	13.97	14.07	14.16	14.24	14.32	14.39	-
35	14.62	14.71	14.80	14.90	14.99	15.07	15.15	15.22	-
40	15.59	15.68	15.77	15.87	15.96	16.04	16.12	16.18	-
45	-	16.81	16.90	16.99	17.08	17.16	17.24	17.31	-
50	-	-	18.21	18.30	18.38	18.46	18.54	18.60	-
55	-	-	-	19.79	19.87	19.95	20.02	20.09	-
60	-	-	-	-	21.57	21.64	21.71	21.78	-
65	-	-	-	-	23.48	23.56	23.62	23.68	-
Mass flow in kg/l	h								
30	330	409	499	602	718	848	993	1 155	-
35	326	407	498	602	719	850	997	1 161	-
40	321	402	495	600	718	851	999	1 163	-
45	-	395	489	595	714	848	997	1 163	-
50	-	-	479	586	706	841	991	1 158	-
55	-	-	-	572	693	829	980	1 147	-
60	-	-	-	-	674	810	962	1 131	-
65	-	-	-	-	647	785	937	1 106	-
One Wielent of		\ D \							_
Coefficient of pe	•		2.25	4.00	4.04	E 00	6.00	7.00	
30	2.21	2.74	3.35	4.03	4.81	5.66	6.62	7.66	-
35	1.92	2.39	2.94	3.56	4.25	5.03	5.90	6.85	-
40	1.64	2.07	2.55	3.11	3.73	4.43	5.21	6.07	-
45	-	1.76	2.19	2.68	3.24	3.86	4.55	5.32	-
50	-	-	1.86	2.29	2.78	3.33	3.94	4.63	-
55	-	-	-	1.92	2.35	2.83	3.38	3.98	-
60	-	-	-	-	1.96	2.38	2.85	3.39	-
65	-	-	-	-	1.61	1.97	2.38	2.84	-

Nominal performance at to = 5 °C, tc = 50 °C

Homman portormanoo at to 0 0, to		
Cooling capacity	35 335	W
Power input	10 622	W
Current consumption	18.46	Α
Mass flow	841	kg/h
C.O.P.	3.33	

to: Evaporating temperature at dew point

tc: Condensing temperature at dew point

Rating conditions : Superheat = 10 K , Subcooling = 0 K

Pressure switch settings

Maximum HP switch setting	28	bar(g)
Minimum LP switch setting	0.5	bar(g)
LP pump down setting	1.3	bar(g)

Sound power data

Sound power level	79.5	dB(A)
With accoustic hood	72	dB(A)

All performance data +/- 5%

Danfoss can accept no responsibility for possible errors in catalogues, brochures and other printed material. Danfoss reserves the right to alter its products without notice. This also applies to products already on order provided that such alternations can be made without subsequential changes being necessary in specifications already agreed. All trademarks in this material are property of the respective companies. Danfoss, the Danfoss logotype and Performer are trademarks of Danfoss A/S. All rights reserved.





Datasheet, performance data

Performer scroll compressor. SM160-4

Performance data at 50 Hz, ARI rating conditions

R22

Cond. temp. in					orating temperature in °C (to)				
°C (tc)	-20	-15	-10	-5	0	5	10	15	
Cooling capacity	v in W					•			
30	16 276	20 405	25 211	30 756	37 100	44 304	52 429	61 535	-
35	15 541	19 599	24 312	29 741	35 946	42 988	50 928	59 827	-
40	14 707	18 680	23 285	28 582	34 633	41 499	49 239	57 915	-
45	-	17 632	22 113	27 264	33 146	39 819	47 344	55 782	-
50	-	_	20 781	25 770	31 467	37 932	45 227	53 412	-
55	-	-	-	24 083	29 580	35 823	42 872	50 788	-
60	-	-	-	-	27 469	33 473	40 262	47 894	-
65	-	-	-	-	25 116	30 868	37 380	44 714	-
Power input in V	N								
30	6 945	7 025	7 111	7 203	7 299	7 398	7 500	7 604	-
35	7 619	7 697	7 780	7 868	7 959	8 053	8 150	8 247	-
40	8 389	8 464	8 544	8 628	8 714	8 803	8 892	8 983	-
45	-	9 338	9 413	9 492	9 573	9 655	9 738	9 821	-
50	_	-	10 398	10 471	10 546	10 622	10 697	10 772	-
55	-	_	-	11 575	11 643	11 711	11 779	11 845	-
60	-	-	-	-	12 874	12 935	12 994	13 050	-
65	-	-	-	-	14 249	14 301	14 351	14 398	-
				•					
Current consum	ption in A								
30	13.79	13.88	13.97	14.07	14.16	14.24	14.32	14.39	-
35	14.62	14.71	14.80	14.90	14.99	15.07	15.15	15.22	-
40	15.59	15.68	15.77	15.87	15.96	16.04	16.12	16.18	-
45	-	16.81	16.90	16.99	17.08	17.16	17.24	17.31	-
50	-	-	18.21	18.30	18.38	18.46	18.54	18.60	-
55	-	-	-	19.79	19.87	19.95	20.02	20.09	-
60	-	-	-	-	21.57	21.64	21.71	21.78	-
65	-	-	-	-	23.48	23.56	23.62	23.68	-
Mass flow in kg/	/h								
30	328	407	497	599	714	843	988	1 149	-
35	325	404	495	599	715	846	992	1 154	-
40	319	400	492	597	714	846	993	1 157	-
45	-	393	486	592	710	843	991	1 156	-
50	-	-	476	583	702	836	985	1 151	-
55	-	-	-	569	689	824	974	1 141	-
60	-	-	-	-	670	806	957	1 124	-
65	-	-	-	-	644	780	932	1 100	-
Coefficient of pe	erformance (C.C).P.)					1		
30	2.34	2.90	3.55	4.27	5.08	5.99	6.99	8.09	-
35	2.04	2.55	3.12	3.78	4.52	5.34	6.25	7.25	-
40	1.75	2.21	2.73	3.31	3.97	4.71	5.54	6.45	-
45	-	1.89	2.35	2.87	3.46	4.12	4.86	5.68	-
50	-	-	2.00	2.46	2.98	3.57	4.23	4.96	-
55	-	-	-	2.08	2.54	3.06	3.64	4.29	-
60	-	-	-	-	2.13	2.59	3.10	3.67	-
65	-	-	-	-	1.76	2.16	2.60	3.11	-

Nominal performance at to = 7.2 °C, tc = 54.4 °C

Nominal performance at to 7.2 0, to	04.4 0	
Cooling capacity	39 100	W
Power input	11 604	W
Current consumption	19.80	Α
Mass flow	890	kg/h
C.O.P.	3.37	

to: Evaporating temperature at dew point

tc: Condensing temperature at dew point

Rating conditions : Superheat = 11.1 K , Subcooling = 8.3 K

Pressure switch settings

Maximum HP switch setting	28	bar(g)
Minimum LP switch setting	0.5	bar(g)
LP pump down setting	1.3	bar(g)

Sound power data

Sound power level	79.5	dB(A)
With accoustic hood	72	dB(A)

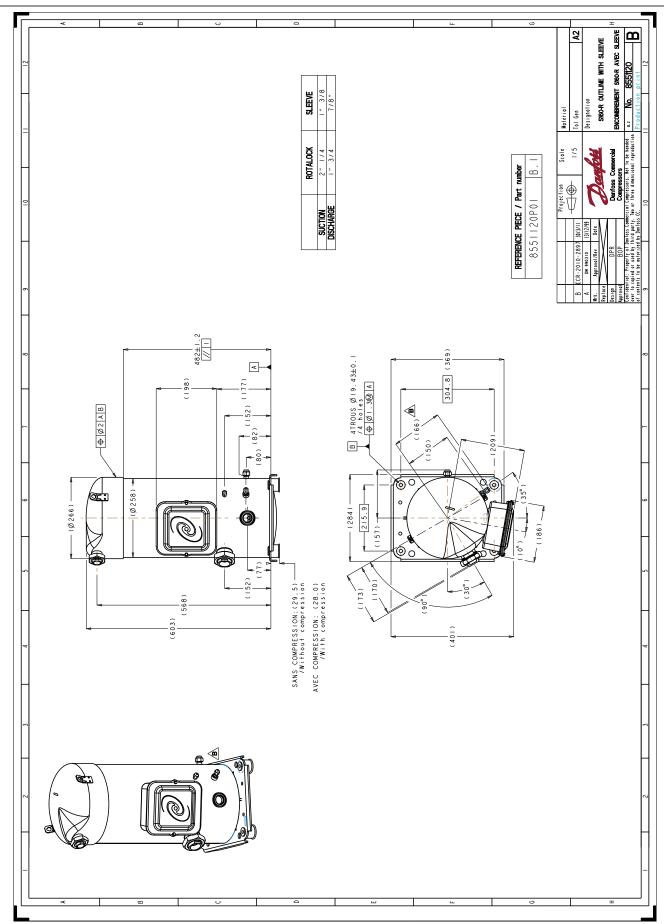
All performance data +/- 5%

Danfoss can accept no responsibility for possible errors in catalogues, brochures and other printed material. Danfoss reserves the right to alter its products without notice. This also applies to products already on order provided that such alternations can be made without subsequential changes being necessary in specifications already agreed. All trademarks in this material are property of the respective companies. Danfoss, the Danfoss logotype and Performer are trademarks of Danfoss A/S. All rights reserved.





Datasheet, drawing Scroll compressor

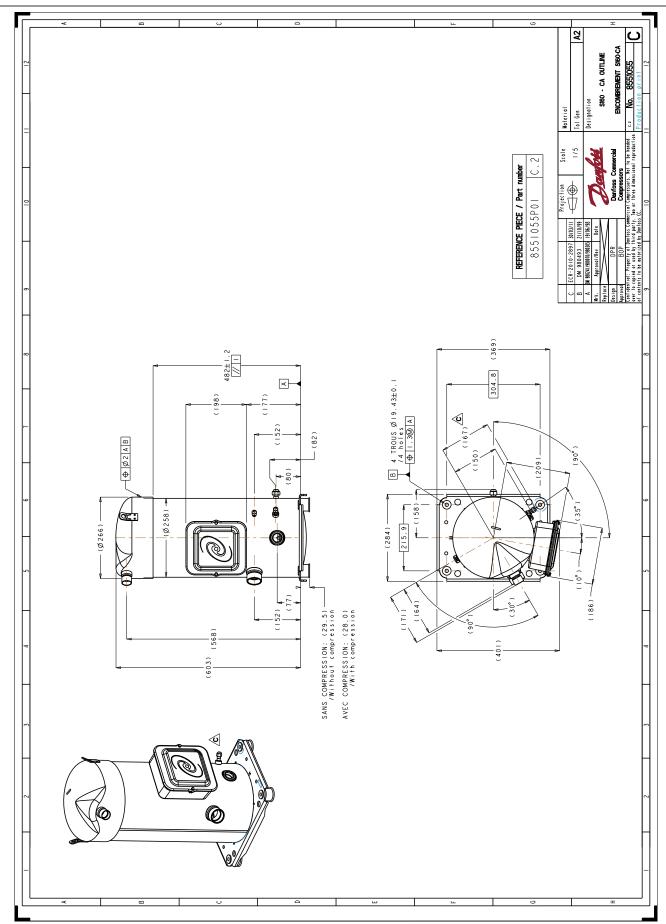


Danfoss can accept no responsibility for possible errors in catalogues, brochures and other printed material. Danfoss reserves the right to alter its products without notice. This also applies to products already on order provided that such alternations can be made without subsequential changes being necessary in specifications already agreed. All trademarks in this material are property of the respective companies. Danfoss, the Danfoss logotype and Maneurop are trademarks of Danfoss A/S. All rights reserved.





Datasheet, drawing Scroll compressor



Danfoss can accept no responsibility for possible errors in catalogues, brochures and other printed material. Danfoss reserves the right to alter its products without notice. This also applies to products already on order provided that such alternations can be made without subsequential changes being necessary in specifications already agreed. All trademarks in this material are property of the respective companies. Danfoss, the Danfoss logotype and Maneurop are trademarks of Danfoss A/S. All rights reserved.

