

Datasheets

Performer® scroll compressors SM / SY / SZ / SH





Datasheet, technical data

General Characteristics

Model number (on compressor nameplate)		SM100S4VC		
Code number for Singlepack*		SM100-4VI		
Code number for Industrial pack**		SM100-4VM		
Drawing number		8552036b		
Suction and discharge connections		Brazed		
Suction connection		1-1/8 " ODF		
Discharge connection		3/4 " ODF		
Oil sight glass		Threaded		
Oil equalisation connection		3/8" flare SAE		
Oil drain connection		None		
LP gauge port		Schrader		
IPR valve		None		
Swept volume	127,2 cm3/rev			
Displacement @ Nominal speed	22.1 m3/h @ 2900 rpm - 26.7 m3/h @ 3500 rpm			
Net weight	65 kg			
Oil charge	3,25 litre, Mineral - 160P			
Maximum system test pressure Low Side / High side	25 bar(g) / 32 bar(g)			
Maximum differential test pressure	24 bar			
Maximum number of starts per hour	12			
Refrigerant charge limit	8,5 kg			
Approved refrigerants	R22, R417A-160SZ			

Electrical Characteristics

Nominal voltage	380-400V/3/50Hz - 460V/3/60Hz
Voltage range	340-440 V @ 50Hz - 414-506 V @ 60Hz
Winding resistance (between phases) +/- 7% at 25°C	1.48 Ω
Rated Load Amps (RLA)	13.6 A
Maximum Continuous Current (MCC)	19 A
Locked Rotor Amps (LRA)	98 A
Motor protection	Internal overload protector

Recommended Installation torques

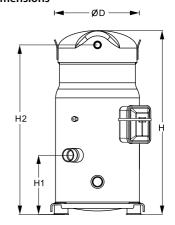
Oil sight glass	50 Nm	
Power connections / Earth connection	3 Nm / 2 Nm	
Mounting bolts	21 Nm	

Parts shipped with compressor

Mounting kit with grommets, bolts, nuts, sleeves and washers
Initial oil charge
Installation instructions

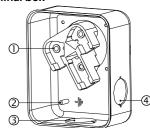
Approvals: CE certified, UL certified (file SA6873), -

Dimensions



D=254 mm H=508 mm H1=141,9 mm H2=464,5 mm

Terminal box



IP54 (with cable gland)

- 1: Power connection, 3 x 4.8 mm (3/16")
- 2: Earth M4-12
- 3: Knock-out Ø 29 mm (1.14")
- 4: Knock-out Ø 25.5 mm (1.00")



^{*}Singlepack: Compressor in cardboard box

^{**}Industrial pack: 8 Unboxed compressors on pallet (order per multiples of 8)



Datasheet, accessories and spare parts

Performer scroll compressor, SM100-4

Rotolock accessories, suction side	Code no.
Solder sleeve, P02 (1-3/4" Rotolock, 1-1/8" ODF)	8153004
Angle adapter, C02 (1-3/4" Rotolock, 1-1/8" ODF)	8168005
Rotolock valve, V02 (1-3/4" Rotolock, 1-1/8" ODF)	8168028
Gasket, 1-3/4"	8156132

Rotolock accessories, discharge side Code no. Solder sleeve, P04 (1-1/4" Rotolock, 3/4" ODF) 8153008 Angle adapter, C04 (1-1/4" Rotolock, 3/4" ODF) 8168006 Rotolock valve, V04 (1-1/4" Rotolock, 3/4" ODF) 8168029 Gasket, 1-1/4" 8156131

Solder sleeve adapter set



Rotolock accessories, sets	Code no.
Solder sleeve adapter set (1-3/4" Rotolock, 1-1/8" ODF), (1-1/4" Rotolock, 3/4" ODF)	7765005
Angle adapter set, C02 (1-3/4"~1-1/8"), C04 (1-1/4"~3/4")	7703014
Valve set, V02 (1-3/4"~1-1/8"), V04 (1-1/4"~3/4")	7703009
Gasket set, 1-1/4", 1-3/4", 2-1/4", OSG gaskets black & white	8156013

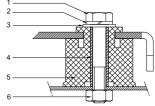
1: Rotolock adapter (Suc & Dis) 2: Gasket (Suc & Dis)

3: Solder sleeve (Suc & Dis) 4: Rotolock nut (Suc & Dis)

Oil / lubricants	Code no.
Mineral oil, 160P, 2 litre can	7754001
Mineral oil, 160P, 5 litre can	7754002

Mounting kit

Crankcase heaters	Code no.
Surface sump heater + bottom insulation, 48 W, 24 V, CE mark, UL	120Z0361
Surface sump heater + bottom insulation, 48 W, 230 V, CE mark, UL	120Z0380
Surface sump heater + bottom insulation, 48 W, 400 V, CE mark, UL	120Z0381
Surface sump heater + bottom insulation, 48 W, 460 V, CE mark	120Z0382
Belt type crankcase heater, 65 W, 460 V, CE mark, UL	120Z0466
Belt type crankcase heater, 65 W, 230 V, CE mark, UL	7773107
Belt type crankcase heater, 65 W, 400 V, CE mark, UL	7773117
Belt type crankcase heater, 65 W, 400 V, CE mark, UL	120Z0039



Miscellaneous accessories	Code no.
Electronic soft start kit, MCI 15 C	7705006
Soft start kit with statoric resistors, prewired box, SCR05	7705003
Acoustic hood for scroll compressor S084-S090-S100	7755011
Discharge thermostat kit	7750009

1: Bolt (4x)
2: Lock washer (4x)
3: Flat washer (4x)
4: Sleeve (4x)
5: Grommet (4x)

6: Nut (4x)

Spare parts	Code no.
Mounting kit for 1 scroll compressor including 4 grommets, 4 sleeves, 4 bolts, 4 washers	8156138
Oil sight glass with gaskets (black & white)	8156019
Gasket for oil sight glass (white teflon)	8156129
Service kit for terminal box 96 x 115 mm, including 1 cover, 1 clamp, 1 T block connector	8156135
52 x 57 mm	
T block connector 52 x 57 mm	8173230





Datasheet, performance data

Performer scroll compressor. SM100-4

Performance data at 50 Hz, EN 12900 rating conditions

R22

Cond. temp. in	Evaporating temperature in °C (to)								
°C (tc)	-20	-15	-10	-5	0	5	10	15	
Cooling capacit	by in W								
30	8 986	11 379	14 175	17 409	21 118	25 336	30 101	35 447	_
						1			_
35	8 461	10 794	13 512	16 653	20 251	24 342	28 963	34 149	-
40	7 916	10 178	12 810	15 847	19 325	23 280	27 748	32 764	-
45	-	9 524	12 057	14 979	18 325	22 131	26 432	31 265	-
50	-	-	11 267	14 064	17 269	20 917	25 043	29 684	-
55	-	-	-	13 092	16 144	19 622	23 562	27 999	-
60	-	-	-	-	14 946	18 242	21 982	26 201	-
65	-	-	-	-	13 691	16 795	20 325	24 317	-
Power input in \	w								
30	4 143	4 172	4 201	4 227	4 249	4 266	4 275	4 276	-
35	4 607	4 632	4 655	4 674	4 688	4 696	4 695	4 684	-
40	5 134	5 154	5 170	5 182	5 187	5 184	5 172	5 149	-
45	-	5 744	5 753	5 756	5 752	5 739	5 714	5 678	-
50	-	-	6 410	6 404	6 389	6 364	6 327	6 277	-
55	-	-	-	7 131	7 105	7 068	7 017	6 951	-
60	-	-	-	-	7 906	7 855	7 790	7 709	-
65	-	-	-	-	8 798	8 733	8 653	8 555	-
Current consun	•	1 0.40	0.50	0.50	0.04	0.00	0.04	0.04	
30	9.44	9.49	9.53	9.58	9.61	9.63	9.64	9.64	-
35	9.93	9.97	10.01	10.04	10.06	10.07	10.06	10.04	-
40	10.53	10.56	10.59	10.61	10.61	10.60	10.58	10.53	-
45	-	11.26	11.28	11.28	11.27	11.24	11.19	11.12	-
50	-	-	12.08	12.07	12.04	11.99	11.92	11.83	-
55	-	-	-	12.99	12.94	12.87	12.78	12.66	-
60	-	-	-	-	13.99	13.90	13.78	13.63	-
65	-	-	-	-	15.18	15.07	14.92	14.75	-
Mass flow in kg	/h	,	1	1	1	1	T	1	T
30	194	242	297	360	432	512	602	703	-
35	189	238	294	358	430	511	601	702	-
40	185	234	290	355	427	508	599	700	-
45	-	229	286	350	422	504	595	696	-
50	-	-	279	344	416	498	588	689	-
55	-	-	-	336	409	490	580	681	-
60	-	-	-	-	399	480	570	670	-
65	-	-	-	-	387	467	557	657	-
Coefficient of p	erformance (C.C).P.)							
30	2.17	2.73	3.37	4.12	4.97	5.94	7.04	8.29	-
35	1.84	2.33	2.90	3.56	4.32	5.18	6.17	7.29	-
40	1.54	1.97	2.48	3.06	3.73	4.49	5.36	6.36	-
45	-	1.66	2.10	2.60	3.19	3.86	4.63	5.51	-
50	-	-	1.76	2.20	2.70	3.29	3.96	4.73	-
55	-	-	-	1.84	2.27	2.78	3.36	4.03	-
	-	_	-	-	1.89	2.32	2.82	3.40	-
60									

Nominal performance at to = 5 °C, tc = 50 °C

itolimiai portormanos at to 00, to	00 0	
Cooling capacity	20 917	W
Power input	6 364	W
Current consumption	11.99	Α
Mass flow	498	kg/h
C.O.P.	3.29	

to: Evaporating temperature at dew point

tc: Condensing temperature at dew point

Rating conditions : Superheat = 10 K , Subcooling = 0 K

Pressure switch settings

Maximum HP switch setting	28	bar(g)
Minimum LP switch setting	0.5	bar(g)
LP pump down setting	1.3	bar(g)

Sound power data

Sound power level	70	dB(A)
With accoustic hood	62	dB(A)

All performance data +/- 5%





Datasheet, performance data

Performer scroll compressor. SM100-4

Performance data at 50 Hz, ARI rating conditions

R22

Cond. temp. in		Evaporating temperature in °C (to)							
°C (tc)	-20	-15	-10	-5	0	5	10	15	
Cooling capacity	y in W								
30	9 534	12 064	15 017	18 430	22 339	26 784	31 800	37 424	-
35	9 010	11 484	14 364	17 689	21 494	25 818	30 697	36 169	-
40	8 461	10 869	13 666	16 892	20 582	24 775	29 506	34 814	-
45	-	10 218	12 923	16 039	19 603	23 654	28 227	33 361	-
50	-	-	12 133	15 128	18 557	22 455	26 860	31 809	-
55	-	-	-	14 161	17 442	21 177	25 403	30 157	-
60	-	-	-	-	16 260	19 822	23 858	28 405	-
65	-	-	-	-	15 010	18 387	22 222	26 554	-
Power input in V	v								
30	4 143	4 172	4 201	4 227	4 249	4 266	4 275	4 276	-
35	4 607	4 632	4 655	4 674	4 688	4 696	4 695	4 684	-
40	5 134	5 154	5 170	5 182	5 187	5 184	5 172	5 149	-
45	-	5 744	5 753	5 756	5 752	5 739	5 714	5 678	-
50	-	-	6 410	6 404	6 389	6 364	6 327	6 277	-
55	_	-	-	7 131	7 105	7 068	7 017	6 951	-
60	-	_	_	-	7 906	7 855	7 790	7 709	-
65	_	_	_	_	8 798	8 733	8 653	8 555	-
		I	ı	1					
Current consum	ption in A		ı	T	1		ı	1	
30	9.44	9.49	9.53	9.58	9.61	9.63	9.64	9.64	-
35	9.93	9.97	10.01	10.04	10.06	10.07	10.06	10.04	-
40	10.53	10.56	10.59	10.61	10.61	10.60	10.58	10.53	-
45	-	11.26	11.28	11.28	11.27	11.24	11.19	11.12	-
50	-	-	12.08	12.07	12.04	11.99	11.92	11.83	-
55	-	-	-	12.99	12.94	12.87	12.78	12.66	-
60	-	-	-	-	13.99	13.90	13.78	13.63	-
65	-	-	-	-	15.18	15.07	14.92	14.75	-
Mass flow in kg/	'h								
30	193	241	296	359	430	509	599	699	-
35	189	237	293	356	428	508	598	698	-
40	184	233	289	353	425	505	595	696	-
45	-	228	284	348	420	501	591	692	-
50	-	-	278	342	414	495	585	685	-
55	-	-	-	334	406	487	577	677	-
60	-	-	-	-	397	477	567	666	-
65	-	-	-	-	385	465	554	653	-
Coefficient of no	uformanas (C.C	\ D \							
Coefficient of pe	2.30	2.89	3.57	4.36	5.26	6.28	7.44	8.75	-
35	1.96	2.48	3.09	3.78	4.58	5.50	6.54	7.72	-
40	1.65	2.40	2.64	3.76	3.97	4.78	5.70	6.76	-
45	-	1.78	2.04	2.79	3.41	4.76	4.94	5.88	-
50	-	-	1.89	2.79	2.90	3.53	4.94	5.07	-
55	-	-	-	1.99	2.90	3.00	3.62	4.34	-
60	-	-	-	-	2.45	2.52	3.06	3.68	-
65	-	-	-	-	1.71	2.32	2.57	3.10	-
00			<u> </u>		1.7.1	۲.۱۱	2.31	5.10	<u> </u>

Nominal performance at to = 7.2 °C, tc = 54.4 °C

recinition performance at to 7:2 0; to	U-1T U	
Cooling capacity	23 141	W
Power input	6 959	W
Current consumption	12.73	Α
Mass flow	527	kg/h
C.O.P.	3.33	

to: Evaporating temperature at dew point

tc: Condensing temperature at dew point

Rating conditions : Superheat = 11.1 K , Subcooling = 8.3 K

Pressure switch settings

Maximum HP switch setting	28	bar(g)
Minimum LP switch setting	0.5	bar(g)
LP pump down setting	1.3	bar(g)

Sound power data

Sound power level	70	dB(A)	
With accoustic hood	62	dB(A)	

All performance data +/- 5%





