ENGINEERING TOMORROW



Datasheets

Danfoss scroll compressors SM / SY / SZ / SH / WSH





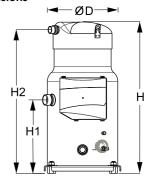
Datasheet, technical data

Danfoss scroll compressor, SH240-4

General Characteristics

Model number (on compressor nameplate)		SH240A4ABE
Code number for Singlepack*		120H0299
Code number for Industrial pack**		120H0300
Drawing number		8556089c
Suction and discharge connections		Brazed
Suction connection		1-5/8 " ODF
Discharge connection		1-1/8 " ODF
Oil sight glass		Threaded
Oil equalisation connection		2-1/4" Rotolock
Oil drain connection		1/4" flare
LP gauge port		Schrader
IPR valve		None
Reverse rotation protection		Electronic module
Swept volume	227,6 c	m3/rev
Displacement @ Nominal speed	39.6 m3/h @ 2900 rpm	- 47.8 m3/h @ 3500 rpm
Net weight	108	3 kg
Oil charge	6,7 litre, POE - 160SZ	
Maximum system test pressure Low Side / High side	31,1 bar(g) / 45 bar(g)	
Maximum differential test pressure	37 bar	
Maximum number of starts per hour	1	2
Refrigerant charge limit	13,5 kg	
Approved refrigerants	R41	10A

Dimensions



D=317,5 mm H=682,5 mm H1=331 mm H2=647,5 mm H3=- mm

Electrical Characteristics

Nominal voltage	380-400V/3/50Hz - 460V/3/60Hz
Voltage range	340-440 V @ 50Hz - 414-506 V @ 60Hz
Winding resistance (between phases) +/- 7% at 25°C	0.616 Ω
Rated Load Amps (RLA)	36.4 A
Maximum Continuous Current (MCC)	51 A
Locked Rotor Amps (LRA)	215 A
Motor protection	Electronic protection module, 115/230 V

Recommended Installation torques

Oil sight glass	50 Nm
Power connections / Earth connection	3 Nm / 2 Nm
Mounting bolts	21 Nm

Parts shipped with compressor

Mounting kit with rigid grommets, bolts, nuts, sleeves and washers

Electronic protection module mounted in terminal box

Initial oil charge

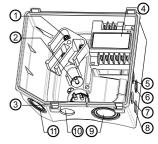
Installation instructions

Approvals: CE certified, UL certified (file SA6873), -

*Singlepack: Compressor in cardboard box

**Industrial pack: 6 Unboxed compressors on pallet (order per multiples of 6)

Terminal box



IP54 (with cable gland)

- 1: Power connection, 3 x 4.8 mm (3/16")
- 2: Earth M5
- 3: Thermistor connector
- 4: Electronic protection module
- 5: Double knock-out Ø 22.5 mm (7/8") & Ø 16.5 mm (0.65")
- 6: Double knock-out Ø 22.5 mm (7/8") & Ø 16.5 mm (0.65")
- 7: Knock-out Ø 20.7 mm (0.81")
- 8: Knock-out Ø 20.7 mm (0.81")
- 9: Triple knock-out Ø 50.8 mm (2") & Ø 43.7 mm (1.72") & Ø 34.5 mm (1.35")
- 10: Knock-out Ø 25.5 mm (1.00")
- 11: Triple knock-out Ø 40.5 mm (1.59") & Ø 32.2 mm (1.27") & Ø 25.5 mm (1")



Datasheet, accessories and spare parts

Miscellaneous accessories

Danfoss scroll compressor, SH240-4

Rotolock accessories, suction side	Code no.
Solder sleeve, P03 (2-1/4" Rotolock, 1-5/8" ODF)	8153006
Rotolock valve, V03 (2-1/4" Rotolock, 1-5/8" ODF)	8168026
Rotolock adapter (2"1/4 Rotolock, 1"5/8 ODF)	120Z0432
Gasket, 2-1/4"	8156133

Rotolock accessories, discharge side Solder sleeve, P02 (1-3/4" Rotolock, 1-1/8" ODF)

8153004 Angle adapter, C02 (1-3/4" Rotolock, 1-1/8" ODF) 8168005 Rotolock valve, V02 (1-3/4" Rotolock, 1-1/8" ODF) 8168028 Rotolock adapter (1-3/4" Rotolock, 1-1/8" ODF) 120Z0364 Gasket, 1-3/4" 8156132

Solder sleeve adapter set



Rotolock accessories, sets	Code no.
C. I	7745000

Solder sleeve adapter set, (2-1/4" Rotolock, 1-5/8" ODF), (1-3/4" Rotolock, 1"1/8 ODF)	7765028
Valve set, V03 (2-1/4"~1-5/8"), V02 (1-3/4"~1-1/8")	7703383
Gasket set, 1-1/4", 1-3/4", 2-1/4", OSG gaskets black & white	8156013

1: Rotolock adapter (Suc & Dis) 2: Gasket (Suc & Dis)

3: Solder sleeve (Suc & Dis)

Oil / lubricants Code no. POE lubricant, 160SZ, 1 litre can 7754023 POE lubricant, 160SZ, 2.5 litre can 120Z0571

4: Rotolock nut (Suc & Dis

- 1 1	

Crankcase heaters	Code no.
Surface sump heater + bottom insulation, 56 W, 24 V, CE mark, UL	120Z0360
Surface sump heater + bottom insulation, 56 W, 230 V, CE mark, UL	120Z0376
Surface sump heater + bottom insulation, 56 W, 400 V, CE mark, UL	120Z0377
Surface sump heater + bottom insulation, 56 W, 460 V, CE mark, UL	120Z0378
Belt type crankcase heater, 75 W, 230 V, CE mark, UL	7773108
Belt type crankcase heater, 75 W, 400 V, CE mark, UL	7773118
Belt type crankcase heater, 75 W, 460 V, CE mark, UL	120Z0464

Code	no.

Code no.

Electronic soft start kit, MCI 50 CM	7705009
Mounting kit for 1 scroll compressor including 4 grommets, 4 sleeves, 4 bolts, 4 washers	8156138
Acoustic hood for scroll compressor	120Z0022
Acoustic bottom insulation for scroll compressor	120Z0353
Discharge thermostat kit	7750009

Spare parts	Codono
Spare parts	Code no.

Spare parts	Code no.
Electronic motor protection module, 115/230 V	8169016
Mounting kit for 1 scroll compressor including 4 hexagon rigid grommets, 4 sleeves, 4 bolts, 4 washers	7777045
Oil sight glass with gaskets (black & white)	8156019
Gasket for oil sight glass (white teflon)	8156129
Terminal box 210 x 190 incl. cover	120Z0458
T block connector 60 x 75 mm	8173021

Danfoss can accept no responsibility for possible errors in catalogues, brochures and other printed material. Danfoss reserves the right to alter its products without notice. This also applies to products already on order provided that such alternations can be made without subsequential changes being necessary in specifications already agreed. All trademarks in this material are property of the respective companies. Danfoss and the Danfoss logotype are trademarks of Danfoss A/S. All rights reserved.



Datasheet, performance data

Danfoss scroll compressor. SH240-4

Performance data at 50 Hz, EN 12900 rating conditions

R410A

Cond. temp. in	Evaporating temperature in °C (to)								
°C (tc)	-25	-20	-15	-10	-5	0	5	10	15
Cooling capacit	v in W								
30	20 781	26 184	32 446	39 685	48 018	57 563	68 436	80 754	94 635
35	19 353	24 579	30 600	37 535	45 501	54 614	64 993	76 753	90 012
40	19 333	22 890	28 641	35 242	42 810	51 462	61 316	70 733	85 096
45	-	21 099	26 550	32 787	39 927		57 387	67 941	79 867
						48 088			
50	-	-	24 309	30 151	36 834	44 474	53 188	63 094	74 308
55	-	-	-	27 317	33 512	40 601	48 700	57 927	68 400
60	-	-	-		29 943	36 451	43 905	52 424	62 125
65	-	-	-	-	-	32 006	38 785	46 566	55 465
Power input in \	W								
30	10 663	10 738	10 789	10 833	10 888	10 971	11 099	11 291	11 563
35	11 856	11 954	12 018	12 064	12 110	12 174	12 274	12 426	12 648
40	-	13 302	13 383	13 437	13 480	13 531	13 607	13 725	13 903
45	-	14 798	14 902	14 969	15 015	15 058	15 116	15 205	15 344
50	-	-	16 590	16 675	16 730	16 770	16 815	16 882	16 988
55	-	_	-	18 573	18 641	18 685	18 723	18 772	18 849
60	-	-	-	-	20 765	20 817	20 853	20 890	20 946
65	-	_	-	-	-	23 184	23 224	23 254	23 292
							,		
urrent consum	nption in A								
30	20.99	21.17	21.27	21.32	21.37	21.44	21.57	21.81	22.19
35	22.36	22.58	22.70	22.77	22.81	22.87	22.97	23.17	23.49
40	-	24.17	24.33	24.41	24.46	24.51	24.60	24.76	25.03
45	1	25.99	26.19	26.30	26.36	26.41	26.49	26.62	26.85
50	-	-	28.33	28.48	28.56	28.62	28.69	28.80	28.99
55	-	-	-	30.99	31.10	31.17	31.24	31.34	31.50
60	-	-	-	-	34.02	34.11	34.19	34.28	34.42
65	-	-	-	-	-	37.49	37.58	37.67	37.80
Mass flow in kg		Т			T		Т	T	1
30	434	540	660	796	952	1 128	1 329	1 554	1 808
35	426	533	654	791	947	1 124	1 324	1 549	1 803
40	-	524	645	783	939	1 116	1 316	1 541	1 794
45	-	513	635	773	929	1 106	1 305	1 530	1 782
50	-	-	623	761	917	1 093	1 292	1 516	1 767
55	-	-	-	746	902	1 078	1 276	1 499	1 748
60	-	-	-	-	885	1 060	1 257	1 478	1 727
65	-	_	-	-	-	1 039	1 235	1 455	1 702
Coefficient of pe	erformance (C.C).P.)							
30	1.95	2.44	3.01	3.66	4.41	5.25	6.17	7.15	8.18
35	1.63	2.06	2.55	3.11	3.76	4.49	5.30	6.18	7.12
40	-	1.72	2.14	2.62	3.18	3.80	4.51	5.28	6.12
45	-	1.43	1.78	2.19	2.66	3.19	3.80	4.47	5.20
50	-	-	1.47	1.81	2.20	2.65	3.16	3.74	4.37
55	-	-	-	1.47	1.80	2.17	2.60	3.09	3.63
60	-	-	-	-	1.44	1.75	2.11	2.51	2.97
65	-	_	-	-	-	1.38	1.67	2.00	2.38

Nominal performance at to = 5 °C, tc = 50 °C

-, -,			
Cooling capacity	53 188	W	
Power input	16 815	W	
Current consumption	28.69	Α	
Mass flow	1 292	kg/h	
C.O.P.	3.16		

to: Evaporating temperature at dew point

Rating conditions : Superheat = 10 K , Subcooling = 0 K

Pressure switch settings

Maximum HP switch setting	45	bar(g)
Minimum LP switch setting	1.5	bar(g)
LP pump down setting	2.3	bar(g)

Sound power data

Sound power level	82	dB(A)
With accoustic hood	76	dB(A)

All performance data +/- 5%

Danfoss can accept no responsibility for possible errors in catalogues, brochures and other printed material. Danfoss reserves the right to alter its products without notice. This also applies to products already on order provided that such alternations can be made without subsequential changes being necessary in specifications already agreed. All trademarks in this material are property of the respective companies. Danfoss and the Danfoss logotype are trademarks of Danfoss A/S. All rights reserved.

tc: Condensing temperature at dew point $% \left(1\right) =\left(1\right) \left(1\right)$



Datasheet, performance data

Danfoss scroll compressor. SH240-4

Performance data at 50 Hz, ARI rating conditions

R410A

Cond. temp. in				Evapora	ating temperature	in °C (to)			
°C (tc)	-25	-20	-15	-10	-5	0	5	10	15
Caalian aanaait	. : 14/								
Cooling capacity 30	22 442	28 247	34 967	42 728	51 654	61 868	73 493	86 655	101 475
35	21 036	26 684	33 184	40 661	49 240	59 046	70 204	82 836	97 069
	-								
40		25 041	31 292	38 457	46 662	56 033	66 695	78 773	92 392
45 50	-	23 300	29 275	36 101 33 583	43 906 40 963	52 816	62 957 58 988	74 456 69 888	87 439
50	-	-	27 120	30 901	37 838	49 389	56 966	65 095	82 217
55		-				45 763	ł	1	76 761
60	-	-	-	-	34 567	41 988	50 475	60 159	71 174
65	-	-	-	-	-	38 227	46 199	55 331	65 761
Power input in V	V	T		1	1	T	1		_
30	10 663	10 738	10 789	10 833	10 888	10 971	11 099	11 291	11 563
35	11 856	11 954	12 018	12 064	12 110	12 174	12 274	12 426	12 648
40	-	13 302	13 383	13 437	13 480	13 531	13 607	13 725	13 903
45	-	14 798	14 902	14 969	15 015	15 058	15 116	15 205	15 344
50	-	-	16 590	16 675	16 730	16 770	16 815	16 882	16 988
55	-	-	-	18 573	18 641	18 685	18 723	18 772	18 849
60	-	-	-	-	20 765	20 817	20 853	20 890	20 946
65	-	-	-	-	-	23 184	23 224	23 254	23 292
30	20.99	21.17	21.27	21.32	21.37	21.44	21.57	21.81	22.19
35	22.36	22.58	22.70	22.77	22.81	22.87	22.97	23.17	23.49
40	-	24.17	24.33	24.41	24.46	24.51	24.60	24.76	25.03
45	-	25.99	26.19	26.30	26.36	26.41	26.49	26.62	26.85
50	_	-	28.33	28.48	28.56	28.62	28.69	28.80	28.99
55	-	_	-	30.99	31.10	31.17	31.24	31.34	31.50
60	-	_	_	-	34.02	34.11	34.19	34.28	34.42
65	-	_	_	_	-	37.49	37.58	37.67	37.80
<u></u>		I	1		1				
Mass flow in kg/		F26	656	701	046	1 121	1 210	1 5 4 2	1 705
30 35	431	536 529	656	791 786	946 941	1 121 1 116	1 319 1 314	1 543	1 795 1 789
		1	650	1	1			1 538	1
40 45	-	521 510	641 631	778 768	933 923	1 109 1 099	1 307 1 296	1 530 1 519	1 780 1 768
	-		1	1	1				1
50	-	-	619	756	911	1 086	1 283	1 505	1 753
55 60	<u>-</u>	-	-	742	896 879	1 071	1 267	1 488	1 735
60 65		 -			0/9	1 053 1 032	1 248 1 226	1 468 1 445	1 714 1 689
00	-	-	-	-	-	1 032	1 220	1 445	1 009
Coefficient of pe	•				T	T	1		
30	2.10	2.63	3.24	3.94	4.74	5.64	6.62	7.67	8.78
35	1.77	2.23	2.76	3.37	4.07	4.85	5.72	6.67	7.67
40	-	1.88	2.34	2.86	3.46	4.14	4.90	5.74	6.65
45	-	1.57	1.96	2.41	2.92	3.51	4.17	4.90	5.70
50	-	-	1.63	2.01	2.45	2.95	3.51	4.14	4.84
55	-	-	-	1.66	2.03	2.45	2.93	3.47	4.07
60	-	-	-	-	1.66	2.02	2.42	2.88	3.40
65	-	-	-	-	-	1.65	1.99	2.38	2.82
landa d		0.00 4 74 4.77				B 22 .	442		
iominal perform	nance at to = 7.	2 °C, tc = 54.4 °C				Pressure switch	settings		

recinitial perioritianee at to	0,	04.4 0		
Cooling capacity		59 715	W	
Power input		18 502	W	
Current consumption		30.95	Α	
Mass flow		1 363	kg/h	
C.O.P.		3.23		

to: Evaporating temperature at dew point

Rating conditions : Superheat = 11.1 K , Subcooling = 8.3 K

Maximum HP switch setting	45	bar(g)
Minimum LP switch setting	1.5	bar(g)
LP pump down setting	2.3	bar(g)

Sound power data

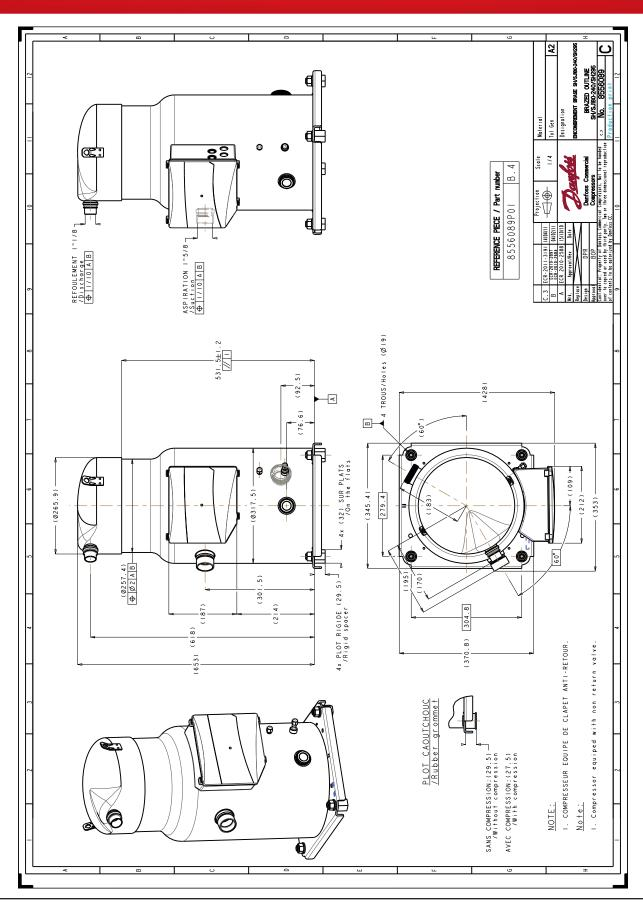
Sound power level	82	dB(A)
With accoustic hood	76	dB(A)

All performance data +/- 5%

Danfoss can accept no responsibility for possible errors in catalogues, brochures and other printed material. Danfoss reserves the right to alter its products without notice. This also applies to products already on order provided that such alternations can be made without subsequential changes being necessary in specifications already agreed. All trademarks in this material are property of the respective companies. Danfoss and the Danfoss logotype are trademarks of Danfoss A/S. All rights reserved.

tc: Condensing temperature at dew point





Danfoss can accept no responsibility for possible errors in catalogues, brochures and other printed material. Danfoss reserves the right to alter its products without notice. This also applies to products already on order provided that such alternations can be made without subsequential changes being necessary in specifications already agreed. All trademarks in this material are property of the respective companies. Danfoss, the Danfoss logotype and Maneurop are trademarks of Danfoss A/S. All rights reserved.