







mini tank

CONDENSATE REMOVAL PUMP

The new and improved Mini Tank pump can be wall mounted, floor mounted, in-pan or suspended on M8 / M10 rod. Using piston technology this is a compact, powerful and multi functional tank pump.



35L/h max. flow

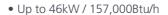


15m max. rec. head (flow rate 10L/h)



- Four ways to install
- Compact & discreet
- Can be located in drain pan
- Easy maintenance



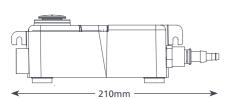


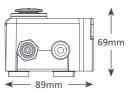


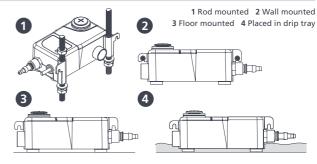
✓ Perfect for... Installation versatility



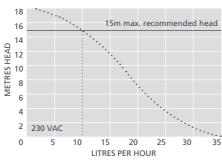








MINI TANK SPECIFICATIONS		
Max. flow	35L/h @ 0 head	
Max. rec. head	15m	
Tank capacity	0.24L	
Sound level@1m	35dB(A)	
Power supply	230 VAC, 0.1A, 16W, 50/60Hz	
Rated	Non continuous	
Class	II appliance \Box	
Max. unit output	46kW / 157,000Btu/h	
Max. water temp	40°C / 104°F	
Inlets	x2 22mm, 12mm & 27mm	
Outlets	6mm & 10mm	
IP Protection	IP65	
Safety switch	3.0A Normally closed	
Thermal protection	✓	
Fully potted	✓	



SUGGESTED XTRA ACCESSORIES		
Description	Part No.	
Tank pump connector 16mm–21mm	FP2011	
Tube To Soil Stack Adaptor	FP2038	
Vinyl Tube Braided 1/4" (6mm)	AX5110	



For more installation accessories take a look at our Aspen Xtra range

IN THE BOX

MINI TANK OPTIONS

Mini Tank FP1056/2

Mini Tank pump (including hard wired 1.5m power cable) • x2 Rubber adaptors (21.5mm & 31mm) • Anti siphon device • Fixing kit • Install manual

Download manual at aspenpumps.com

View install video at aspenpumps.com



Self priming





n/a



sales@aspenpumps.com